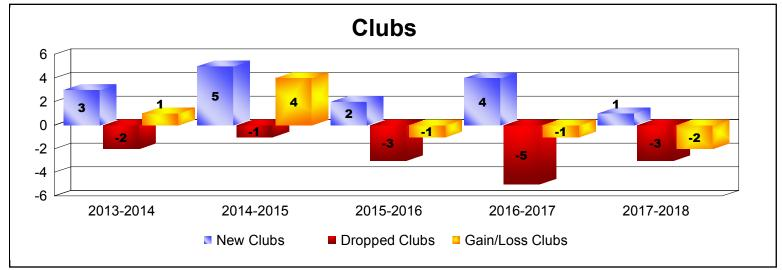
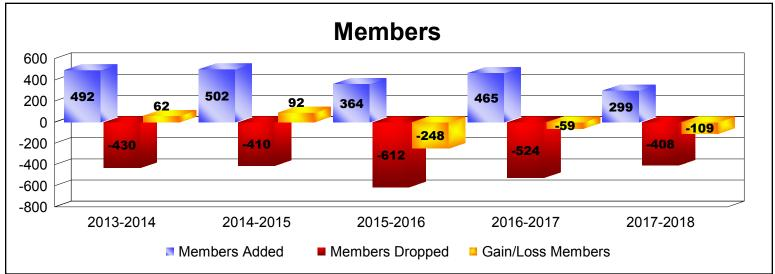
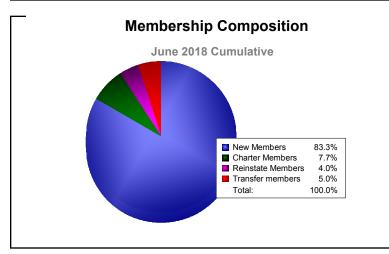
District 108 L

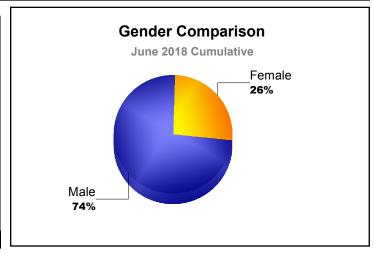
As of June 2018 Cumulative

Year	New Clubs	Dropped Clubs	Gain/ Loss Clubs	New Members	Charter Members	Reinstate Members	Transfer Members	Total Member Added	Total Members Dropped	Gain/ Loss Members
2013-2014	3	-2	1	356	81	12	43	492	-430	62
2014-2015	5	-1	4	338	122	18	24	502	-410	92
2015-2016	2	-3	-1	250	49	13	52	364	-612	-248
2016-2017	4	-5	-1	291	126	18	30	465	-524	-59
2017-2018	1	-3	-2	249	23	12	15	299	-408	-109
Average	3	-3	0	297	80	15	33	424	-477	-52









MBR0065 Page 1 of 1 8/27/2018 9:22:30AM